# COMBINED HOST-BASED AND NETWORK-BASED INTRUSION DETECTION SYSTEM AS A COST-EFFECTIVE TOOL FOR MANAGING INTRUSION DETECTION

# I.C. Kalu<sup>1</sup> and L.N. Onyejegbu<sup>2</sup>

<sup>1.2</sup>Department of Computer Science, University of Port Harcourt, Port Harcourt, Rivers State, Nigeria. E-mail: edumaije@gmail.com, nneka2k@yahoo.com

#### ABSTRACT

Intrusion detection has emerged as an important approach to data security. Current researches in areas of intrusion detection have tended towards network-based systems and how to improve on their intrusion detection. Only a little attention is given to host-based systems. For a thorough check on intrusion, both host-based and network-based systems should be involved to effectively detect attacks from insider as well as outsider sources. Installing separate systems, however, could be expensive. Some IDS vendors prefer to market them separately for some commercial gains. This study aims to integrate the advantages of both types of IDSs in a simple design that is cost effective. The proposed system uses its knowledge-based approach in the security log of the event log file in the Windows operating system to detect failed logins and unauthorized logins for the host-based IDS module while the network-based IDS module uses a hybrid approach to detect attacks like land attack, syn flood, smurf, ping of death, and dictionary attacks. These attacks were simulated using hping. The proposed system is implemented in Java. The results show that the proposed system is able to detect attacks both from within (host-based) and outside sources (networkbased).

# Keywords. Intrusion Detection System (IDS), Host-based, Network-based, Signature, Security Log.

#### INTRODUCTION

Nowadays, the use of the Internet has increased considerably. Its use has spread to the core of most of the businesses. The connectivity it provides allows corporations to extend their activity and increase productivity. Since the Internet developed recently at such a fast rate, its availability increased greatly. Connections to the Internet are now available everywhere,

and at relatively low prices. This means that virtually anybody can access it and access any network. This ease of accessibility introduced a new kind of criminality. cyber-crime <sup>[13]</sup>. This type of crime developed exponentially during the past decade, mainly due to the democratization of the Internet <sup>[8]</sup>.

Data is the most important asset in an organization <sup>[11]</sup>. This highlights the crucial need for network security in order to keep data secure. Computer network security is often deployed in two ways. The first security application tries to establish a strong outside barrier in order to prevent unauthorized users gaining access to a network <sup>[9]</sup>. Since internal users still need to access resources outside the local network, this barrier has to let some communications go through. Intruders usually take advantage of these characteristics to carry out exploits. In order to address this security issue, the second type of security applied is monitoring the network for traces of exploits <sup>[2]</sup>.

Before the IDS came to the surface, there was the concept of audit, "Audit is defined as the process of generating, recording and reviewing a chronological record of system event <sup>[11]</sup>. People use to audit their system to achieve a variety of goals. These goals include the following: Implement and maintain personal accountability for system activities, rebuild events, check damages, monitor affected areas, allow efficient damage recovery, and restrict improper use of the system. This audit process, as shown in figure 1 below, could be done by either computer or manual process. It includes the audit trail generator, logger, analyzer and reporting mechanism.

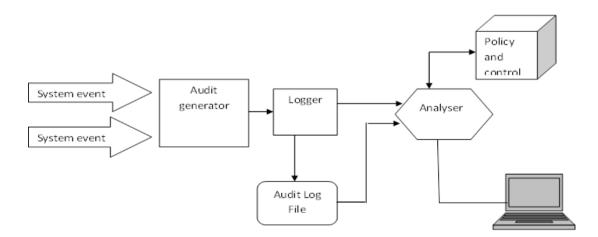


Fig 1. Basic Audit System

Intrusion detection is the process of monitoring and analysing the events occurring in a computer system in order to detect signs of security problems <sup>[1]</sup>. Intrusion detection systems (IDSs) are software applications which automate these monitoring and analysis processes <sup>[2]</sup>. IDSs are typically used to detect attacks or violations not detected by other security means; to detect reconnaissance attempts preceding attacks such as with probes and scans. They can also be used to control the quality of an existing security design and administration, or to help diagnosis, recovery and correction of breaches in case of a current attack occurred <sup>[2]</sup>. Figure 2 shows different component of IDS:

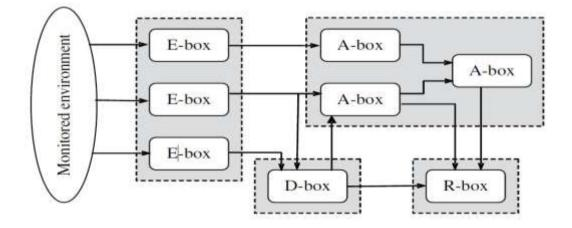


Fig 2. Components of IDS

An ID captures monitored data through its sensors ("E-box"). It then compares this data in the analysis module ("A-box") and stores it ("D-box"). It can finally react to a detected intrusion via a reaction component ("R-box") <sup>[7]</sup>.

Over the past ten years, intrusion detection and other security technologies such as cryptography, authentication, and firewalls have increasingly gained in importance. Additionally, intrusion detection systems (IDSs) are categorized according to the kind of input information they analyse. This leads to the distinction between host-based and network-based IDSs. Host-based IDSs analyse host-bound audit sources such as operating system audit trails, system logs, or application logs. Network-based IDSs analyse network packets that are captured on a network<sup>[1]</sup>.

Most IDSs are based on hand-crafted signatures that are developed by manual encoding of expert knowledge. These systems match activity on the system being monitored to known signatures of attacks. The major problem with this approach is that these IDSs fail to generalize to detect new attacks or attacks without known signatures. Recently, there has

been an increased interest in data mining-based approaches to building detection models for IDSs. These models generalize from both known attacks and normal behaviour in order to detect unknown attacks. They can also be generated in a quicker and more automated method than manually encoded models that require difficult analysis of audit data by domain experts <sup>[12]</sup>. Debar *et al.*, <sup>[5]</sup> summarized the characteristics of IDS in figure 3 below:

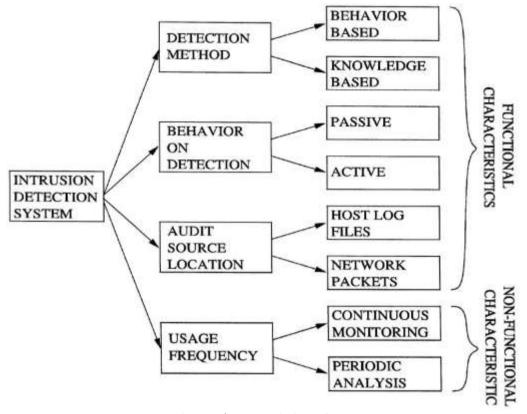


Fig 3. Characteristics of IDS

Network-oriented intrusion detection system can be roughly divided into distributed IDSs and network-based IDS<sup>[15]</sup>. Chen<sup>[3]</sup> listed some of the available distributed IDS: Autonomous Agent for Intrusion Detection (AAFID), Event Monitoring Enabling Responses to Anomalous Live Disturbances (EMERALD), Graph-based IDS (GrIDS) and Generic Intrusion Detection Model (GIDEM). Examples of network-based IDS are Snort, Bro, Fragroute and Sguil while OSSEC is an example of Host-based IDS.

### MATERIALS AND METHODS

The proposed IDS is developed in JAVA programming language. Java is a full-featured, general-purpose programming language that is capable of developing robust mission

critical applications. Many open source tools were used to implement the proposed intrusion detection system. Among them are WinPcap, JpCap, JavaMail, MySQL, and JNA. The following subsections give an overview on each of them.

- i. WinPcap: this is a programming interface that allows packet capture over networks. Under UNIX/Linux PCAP is implemented through the library libcap. The library WinPcap is the Windows version of the library libcap. Supervision tools can use pcap (or WinPcap) to capture packets over the network; and to record captured packets in a file and to read saved file.
- ii. JpCap: Jpcap is an open source library for capturing and sending network packets from Java applications. It provides facilities to: capture raw packets live from the wire, save captured packets to an offline file, and read captured packets from an offline file, automatically identify packet types and generate corresponding Java objects (for Ethernet, IPv4, IPv6, ARP/RARP, TCP, UDP, and ICMPv4 packets), filter the packets according to user-specified rules before dispatching them to the application, send raw packets to the network. Jpcap is based on libpcap/winpcap, and is implemented in C and Java programming languages. Jpcap can be used to develop many kinds of network applications, including network and protocol analyzers, network monitors, traffic loggers, traffic generators, user-level bridges and routers, network intrusion detection systems, network scanners, security tools <sup>[6]</sup>.
- iii. JavaMail: The JavaMail API provides classes that model a mail system. JavaMail classes and interfaces are set within four packages namely javax.mail, java.mail.internet, javax.mail.event, and javax.mail.search. The javax.mail package defines classes that are common to all mail systems. The javax.mail.internet package defines classes that are specific to mail systems based on Internet standards such as MIME, SMTP, POP3, and IMAP. The JavaMail API includes the javax.mail package and subpackages.
- iv. **MySQL**: MySQL is one of the most used database management system over the world. It is used in this work to implement a relational database that stores information about captured packets and generated alarms once an intrusion is detected over the network <sup>[14]</sup>.

v. JNA: Java Native Access JNA library uses native functions allowing code to load a library by name and retrieve a pointer to a function within that library, and uses libffi library to invoke it, all without static bindings, header files, or any compile phase. The developer uses a Java interface to describe functions and structures in the target native library. This makes it quite easy to take advantage of native platform features without incurring the high development overhead of configuring and building JNI code. It contains classes for retrieving information from the operating system's event log.

## Proposed System

The aim of this study is to combine the advantages of both host-based and network-based intrusion detection in a simple design that is cost-effective in managing intrusion detection. In order to achieve this aim, there are intermediary objectives to achieve. They are: to develop a theoretical framework of host-based and network-based IDS, to develop an evaluation test bed for the system and to evaluate the system's detection capability. The Proposed system is divided into two modules "Network Module" and "Host Module". In Host based IDS, A log analyser analyses security log files and its attribute. There are so many attributes in the security log files but two are chosen. first is login failed and second is un-authorization accessing. Both attributes are suitable to analyse security of the system. The detection engine applies intrusion analysis technique to find intrusions in these files. Finally, alarm generator generates alarm, system administrator is alerted and the intrusion is recorded in the database.

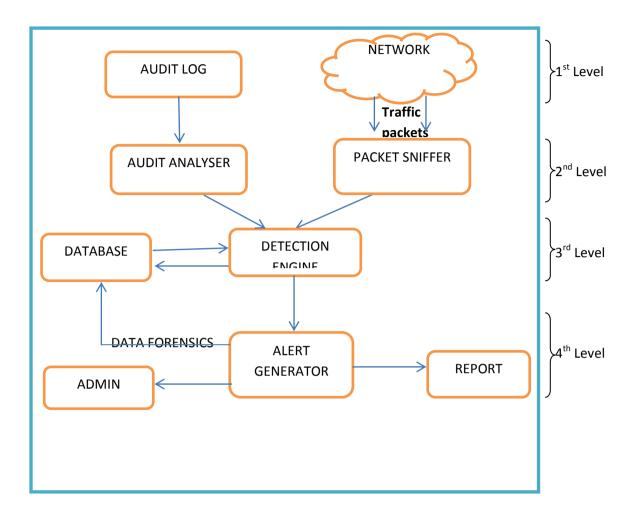
In network module, proposed IDS sniffs traffic packets which are travelling over the network. After capturing packets, it applies intrusion analysis technique to detect any attack that may exist in the packets. The network intrusion detection module is intended to detect numerous attacks. Since it is not possible to design an intrusion detection system for every type of attack, the proposed system is designed to detect land attack, syn flood, smurf, ping of death, and dictionary attacks. Intrusions detected by the detection engine are flagged as attacks.

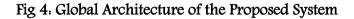
Finally, alarm generator generates alarm, system administrator is alerted and the malicious packet is recorded in the database for future analysis.

Figure 4 presents the global architecture of the proposed intrusion detection system. It is made up of four levels.

- 1. The first level corresponds to analysis of inputs from the audit log and network packet sniffing from the audit analyser and packet sniffer respectively.
- 2. At the second level, log analysis is done by the analyser while the packet decoding is done to transmit extracted information to the third level.
- 3. At the third, each packet is analyzed to detect a pattern for specific attacks while the analysis from the log is checked for traces of intrusions. Patterns are stored in the database. An alarm is triggered when an intrusion pattern is observed.
- 4. The fourth level is dedicated to the alarms' management and their output mode. Reports are generated while an email alert is sent to the administrator. A table of the database records different generated alerts to help an administrator to keep record of the attacks.

Combined Host-Based and Network-Based Intrusion Detection System as a Cost-Effective Tool for Managing Intrusion Detection





# RESULTS

The proposed network module of intrusion detection system is implemented according to the following four steps, namely listening to the network and capturing the packets, decoding the packets, detecting specific attacks, and printing the output module.

- 1) Listening to the Network and Capturing the Packets: At this first step, a sniffer is developed using Jpcap library (jpcap v0.016). In an Ethernet network, each system has a network card which has its own physical address. The network card examines each packet over the network and catches it once intended to the host machine. One withdraws from this package the various layers such as Ethernet, IP, TCP, etc. to forward information it contains to the application. When a network card is configured in the promiscuous mode thanks to the Jpcap library, all packets are captured without being out from the traffic. The sniffer is therefore implemented using the Jpcap library through the following steps:
  - a. seeking and printing all network interfaces available on the host machine thanks to the method capture.findDevice().
  - b. selecting of the network interface to be used by the sniffer,
  - c. activating of the network interface onto the promiscuous mode thanks to capture.open(device, true).
  - d. starting the packets capturing process through the interface PacketReceiver.
- 2) Decoding the Packets: Packet decoding process also is based on the Jpcap library. The decoder receives one after another all the packets from the sniffer and finds their category (TCP, UDP, ICMP, etc.) by comparing them to different available classes in the Jpcap library namely IPPacket, TCPPacket, UDPPacket, ICMPPacket, etc. For instance, if the concerned packet is TCP, the decoder collects its source and destination addresses, source and destination ports, data field and TCP flag.
- 3) Detecting Specific Attacks: In the proposed architecture, intrusion detection is done at this level. At level 3, a first search of intrusion is done based on the patterns. Patterns are stored in a database and scanned for intrusion detection. The database contains signatures of known attacks.
- 4) **Output Module**: This module is executed once an attack is detected. It has three distinct modes. The first one is an alarm that informs about intrusion detection. The second mode uses one table in the database for recording attacks. The third mode is an alarm through an electronic mail sent to the system administrator. This last mode uses the Javamail library.

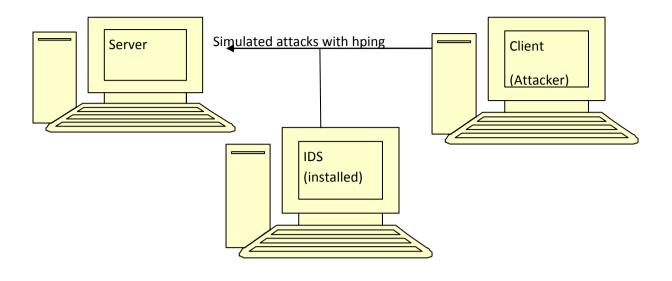
In Host-based module, a log analyzer analyzed security log files and its attribute. There are so many attribute in the security log files, we have chosen two attribute first is failed login and second is un-authorization login. Both attributes are suitable to analyze security of the system. Depending on knowledge-based successful login analysis, the chance to catch unauthorized login is enhanced. If the same user logs in from two separate sites at the same time or in a short time, that account will considered to be infected. Again, if a user logs in at unusual times, that account will be flagged as being intruded. Alarm generator generates alarm at the time the abnormality is detected in the security log file.

#### **Testing Methodology**

The testing methodology is based on simulating computer users – intruders as well as normal users while the intrusion detection system is running. hping tool is used to simulate users in the experiment. Five experiments are carried out to test the proposed intrusion detection system installed on a server. Figure 5 below shows how the testing was done. The user is simulated by using hping that generates and analyses TCP/IP packets and supports protocols such as TCP, UDP, ICMP, RAW–IP with traceroute mode and many other features <sup>[4]</sup>. The tool hping is installed on one host of the network to simulate different attacks towards other machines in the same network.

#### Volume 6, No. 1, 2014

#### Journal of Physical Science and Innovation



# Fig 5. Proposed IDS Testing

 The LAND Attack: TCP packets with the same source and destination IP address are sent over the network to simulate the LAND attack through the command: # hping2 -n -c 1 -a 192.168.145.1 192.168.145.1

Figure 5 presents the behaviour of the implemented system.

🗐 ALERT	s						23
Alert	IPsource	IPdest	Protocol	Туре	Date	Time	
critical	192.168.145.1	192.168.145.1	TCP La	nd attack	11/04/2014	10.15am	

## Fig 6. Land Attack Detection

2) Syn Flood Attack. Flood attacks are simulated towards the host machine with 192.168.145.1 as victim through the command.
# hping2 -rand-source 192.168.145.1 -flood -S -p80
Figure 6 presents the behaviour of the implemented system.

4	🕹 ALERT	rs						1 23
	Alert	IPsource	IPdest	Protocol	Туре	Date	Time	
	critical	192.168.145.10	192.168.145	.1 TCP	Syn flood	11/04/2014	10.20am	A D V

# Fig. 7. Syn Flood Attack

3) Death's Ping Attack. Death ping attacks are simulated towards the host machine with 192:168:145:1 as victim through the command.

# hping2 -icmp -c 20 192.168.145.1

Figure 7 presents the behaviour of the implemented system.

4	ALERTS								
	Alert	IPsource	IPdest	Protocol	Туре	Date	Time		
	critical	192.168.145.10	192.168.14	45.1 ICMP	Death ping	11/04/2014	10.25am		

Fig. 8. Ping of Death Attack

4) Smurf Attack. Smurf attacks are simulated towards the host machine with 192.168.145.1 as victim through the command.

#hping2 -1 -flood -a 192.168.145.1

Figure 8 shows the behaviour of the implemented network intrusion detection system

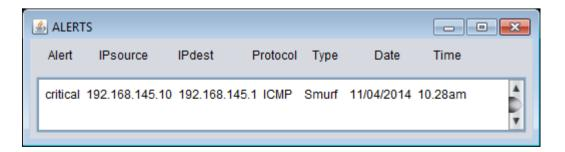


Fig. 9. Smurf Attack

5) Dictionary Attack. an attempt by an intruder to gain access to the victim machine 192.168.145.1 after three attempts is captured by the host-based module of the proposed system. The output is shown in figure 9 below.

🐁 ALERT	rs					
Alert	IPsource	IPdest	Туре	Date	Time	
critical	192.168.145.10	192.168.145.1	Dictionary	11/04/2014	10.35am	4 Q Þ



#### DISCUSSION

In this work, the proposed combined host-based and network-based intrusion detection system is implemented in Java. This system has been tested by simulating five different attacks: land, syn flood, death ping, dictionary and smurf attacks. The proposed system detects all these attacks correctly. The proposed is able to detect failed logins and unauthorized logins from the windows security log. The proposed Intrusion detection system is extensible and portable and much other functionality can be implemented. The proposed system is able to detect insider threats (host-based) as well as outsider threats (network-based).

#### REFERENCES

- 1. Bace, R.G. (2000). Intrusion Detection. Indianapolis: Macmillan Technical, pp 23-35.
- 2. Bace, R., and Mell, P. (2001). Nist Special Publication on Intrusion Detection Systems, National Institute of Standards and Technology. Tech. Rep.
- 3. Chen, J. (2001). Design and Implementation of a Host-based and Event-based Detector. M.Sc Thesis University of Florida, USA (Unpublished).
- 4. Cheswick, N. and Bellovin, S. (2003). Firewalls and Internet Security. Repelling the Willy Hacker. New Jersey. Pearson Education Inc.

- 5. Debar, H., Dacier, M., and Wespi, A. (1999). Towards a Taxonomy of Intrusion Detection Systems. *Computer Network*, Vol. 31, no. 9, pp. 805–822.
- Fujii, F. (2007). Jpcap Tutorial. [Online]. http://netresearch.ics.uci.edu/kfujii/Jpcap/doc/tutorial /index.html
- Garcia-Teodoro, P., Diaz-Verdejo, J., Macia-Fernandez, G., and Vazquez, E. (2008). Anomaly-based Network Intrusion Detection: Techniques, Systems and Challenges. *Computers & Security*, Vol. 30, pp. 1 – 11.
- 8. Grossklags, J., Christin, N., and Chuang, J. (2008). Security and Insurance Management in Networks with Heterogeneous Agents. *9th ACM Conference on Electronic Commerce*. New York, NY, USA: ACM, pp. 160–169.
- 9. Ingham, K., and Forrest, S. (2002). A History and Survey of Network Firewalls University of New Mexico: Tech. Rep.
- Labib, K. (2004). Computer Security and Intrusion Detection, Crossroads, Vol. 11, No. 1, pp. 2–2
- Lee, W., and Stolfo, S.J., (1998). Data Mining Approaches for Intrusion Detection, 7th USENIX Security Symposium.
- 12. National Institute of Standards & Technology (2006). An Introduction to Computer Security. The NIST Handbook, NIST, Ed. U.S. Department of Commerce.
- 13. Thibaud, C. (2006). MySQL 5: Installation, Mise en oeuvre, Administration et Programmation. Edition Eyrolles,
- 14. Vigna G. and Kermmerer R.A. (2000). NetSTAT: A Network-based Intrusion Detection Approach. NY: Reliable Computer Group.

**Reference** to this paper should be made as follows: I.C. Kalu and L.N. Onyejegbu (2014), Combined Host-Based and Network-Based Intrusion Detection System as a Cost-Effective Tool for Managing Intrusion Detection. *J. of Physical Science and Innovation*, Vol. 6, No. 1, Pp. 27 – 37.